inédit

LIGHTING

TE(NA

Name LILLEY SPOT TWIN - LED

Number N048
Collection NAUTIC

General

Location Indoor
Main material Brass
IP rating IP20
Class .

Bathroom zone Zone 3
Voltage 230V
Driver Required Integrated

Cable length (m) .

Dimenstions (mm/W-H-D) 100-160-100
Mounting method CEILING bracket

Brut weight (kg) .
Gross weight (kg) .
Packing (mm / W-H-D) .
Energy Efficiency % A

Lamp Included

Light source Spot Number of light sources 2 Soket Type B15D Bulb shape AR70 Max Lamp Length 48mm power consumption 7W Luminous Flux 380lm Colour Temp 2700K/3000K

CRI 80
Lifetime 35000
Beam angle 40°

Electrical

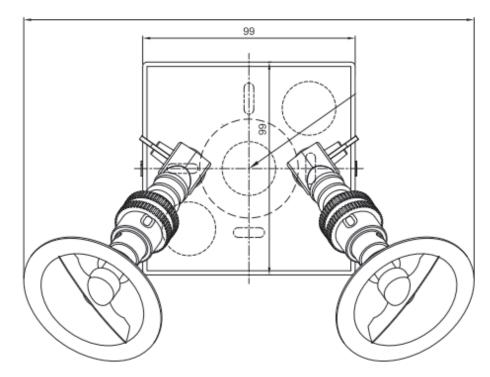
Swiched .
Battery No
Dimmible .
Dimming Range .
Dimming method .

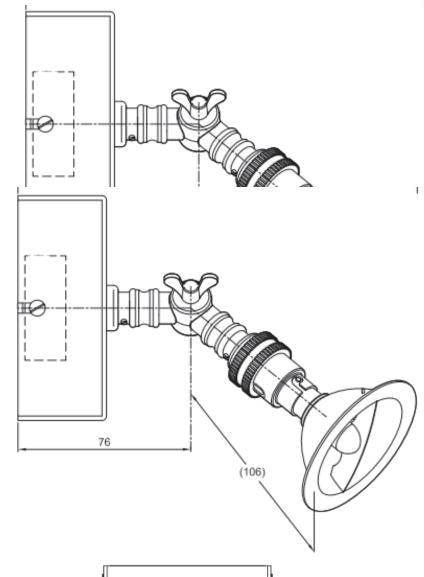
Supply Frequency 50Hz
Driver/Ballast Voltage .
Efficacy A

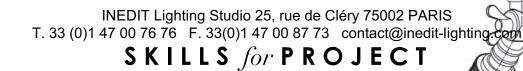
Finishes

Dark BronzePolished Chrome Plated BrassBrushed Nickel Plated BrassPolished Nickel Plated Brass











TE(NA

Name LILEY SPOT ON RAIL 6 - LED

Number **N056**Collection **NAUTIC**

General

Location Indoor
Main material Brass
IP rating IP20

Class .

Bathroom zoneZone 3Voltage230VDriver RequiredIntegrated

Cable length (m) . Dimenstions (mm/ W-H-D) 40-160-1500

CEILING bracket

Mounting method CE
Brut weight (kg) .
Gross weight (kg) .
Packing (mm / W-H-D) .
Energy Efficiency % A



Light source Spot
Number of light sources 6
Soket Type B15D
Bulb shape AR70
Max Lamp Length 48mm
power consumption 7W
Luminous Flux 380lm

Colour Temp 2700K/3000K

CRI 80
Lifetime 35000
Beam angle 40°

Electrical

Swiched .
Battery No
Dimmible .
Dimming Range .
Dimming method .

Supply Frequency 50Hz
Driver/Ballast Voltage .

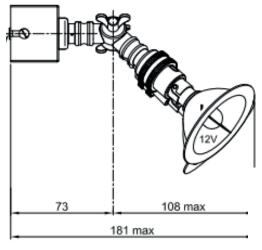
Efficacy A

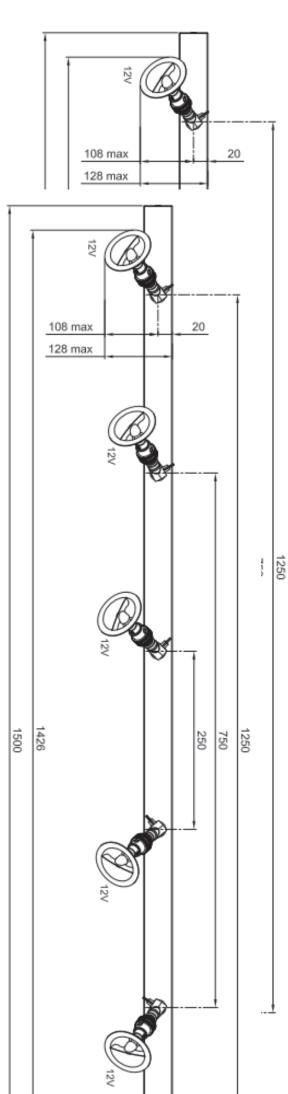
Finishes

Dark Bronze
Polished Chr

Polished Chrome Plated Brass Brushed Nickel Plated Brass Polished Nickel Plated Brass







INEDIT Lighting Studio 25, rue de Cléry 75002 PARIS
T. 33 (0)1 47 00 76 76 F. 33(0)1 47 00 87 73 contact@inedit-lighting.com

SKILLS for PROJECT



TE(NA

Name LILLEY SPOT ON RAIL 5 - LED

Number **N055**Collection **NAUTIC**

General

LocationIndoorMain materialBrassIP ratingIP20Class.

Bathroom zone Zone 3
Voltage 230V
Driver Required Integrated

Cable length (m)

Dimenstions (mm/W-H-D) 40-160-1200 Mounting method CEILING bracket

Brut weight (kg) .
Gross weight (kg) .
Packing (mm / W-H-D) .
Energy Efficiency % A

Lamp Included

Light source Spot Number of light sources 5 Soket Type B15D Bulb shape AR70 Max Lamp Length 48mm power consumption 7W Luminous Flux 380lm 2700K/3000K Colour Temp

CRI 80
Lifetime 35000
Beam angle 40°

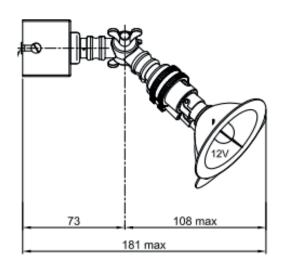
Electrical

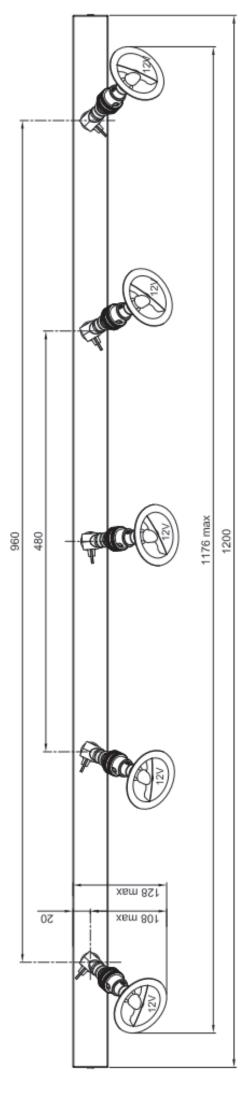
Swiched . Battery No
Dimmible . Dimming Range . Dimming method . Supply Frequency 50Hz
Driver/Ballast Voltage . Efficacy A

Finishes

Polished Chrome Plated Brass
Brushed Nickel Plated Brass
Polished Nickel Plated Brass









TE(NA

Name LILLEY SPOT ON RAIL 4 - LED

Number **N054**Collection **NAUTIC**

General

Location Indoor
Main material Brass
IP rating IP20
Class .

Bathroom zone Zone 3
Voltage 230V
Driver Required Integrated

Cable length (m)

Dimenstions (mm/W-H-D) 40-160-900 Mounting method CEILING bracket

Brut weight (kg) .
Gross weight (kg) .
Packing (mm / W-H-D) .
Energy Efficiency % A

Lamp Included

Light source Spot Number of light sources 4 Soket Type B15D Bulb shape AR70 Max Lamp Length 48mm power consumption 7W Luminous Flux 380lm Colour Temp 2700K/3000K

CRI 80
Lifetime 35000
Beam angle 40°

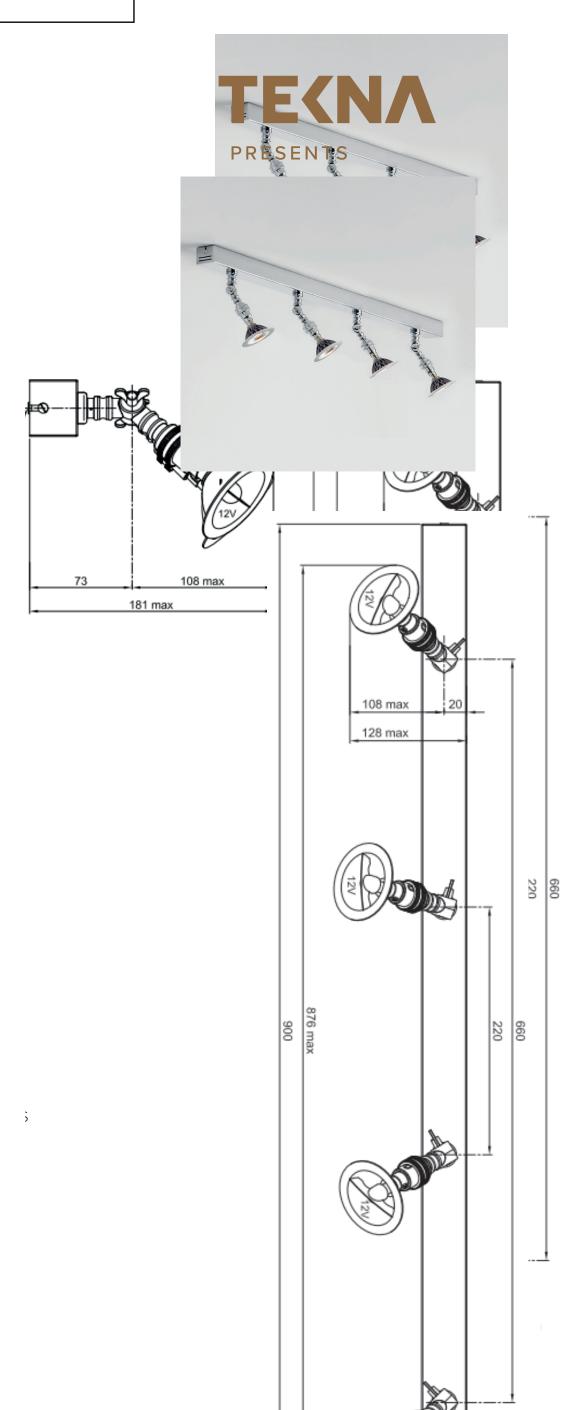
Electrical

Swiched .
Battery No
Dimmible .
Dimming Range .
Dimming method .

Supply Frequency 50Hz
Driver/Ballast Voltage .
Efficacy A

Finishes

Polished Chrome Plated Brass
Brushed Nickel Plated Brass
Polished Nickel Plated Brass



INEDIT Lighting Studio 25, rue de Cléry 75002 PARIS T. 33 (0)1 47 00 76 76 F. 33(0)1 47 00 87 73 contact@inedit-lighting.com



Name LILLEY SPOT ON RAIL 3 - LED

Number N053
Collection NAUTIC

TE(NA

General

Location Indoor
Main material Brass
IP rating IP20
Class .

Bathroom zoneZone 3Voltage230VDriver RequiredIntegrated

Cable length (m)

Dimenstions (mm/W-H-D) 40-160-600 Mounting method CEILING bracket

Brut weight (kg) .
Gross weight (kg) .
Packing (mm / W-H-D) .
Energy Efficiency % A

Lamp Included

Light source Spot Number of light sources 3 Soket Type B15D Bulb shape AR70 Max Lamp Length 48mm power consumption 7W Luminous Flux 380lm Colour Temp 2700K/3000K

CRI 80
Lifetime 35000
Beam angle 40°

Electrical

Swiched . Battery No Dimmible . Dimming Range . Dimming method . Supply Frequency 50Hz Driver/Ballast Voltage .

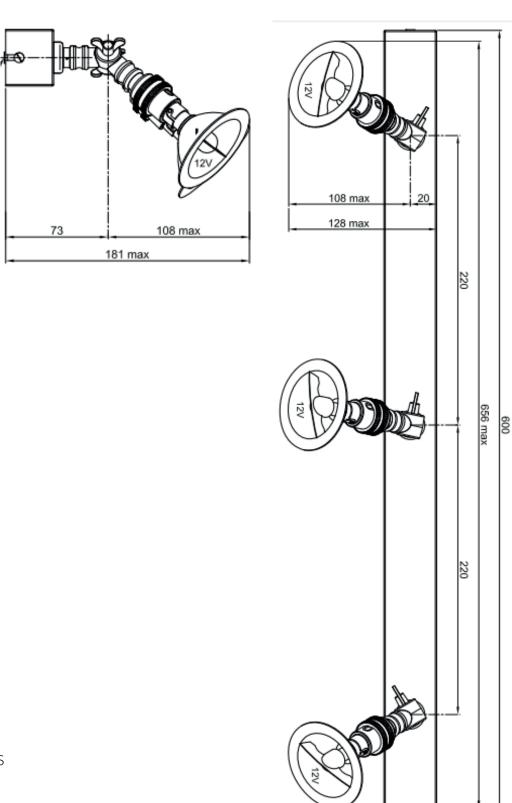
Finishes

Efficacy

Dark Bronze
Polished Chrome Plated Brass
Brushed Nickel Plated Brass
Polished Nickel Plated Brass

Α







Name **LILLEY SPOT ON RAIL 2 - LED**

Number **N052** Collection **NAUTIC**

TE(NA

General

Indoor Location Main material Brass IP rating IP20 Class Bathroom zone Zone 3 Voltage 230V Driver Required

Cable length (m)

Dimenstions (mm/ W-H-D) 40-160-300 Mounting method CEILING bracket

Integrated

Included

Brut weight (kg) Gross weight (kg) Packing (mm / W-H-D) Energy Efficiency % Α

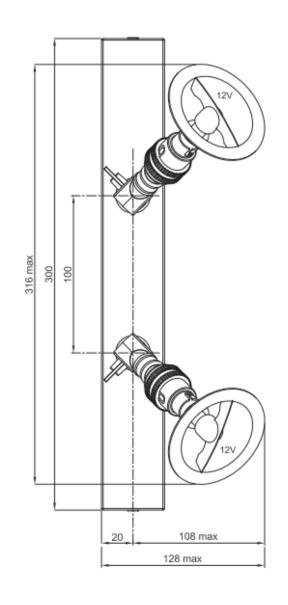


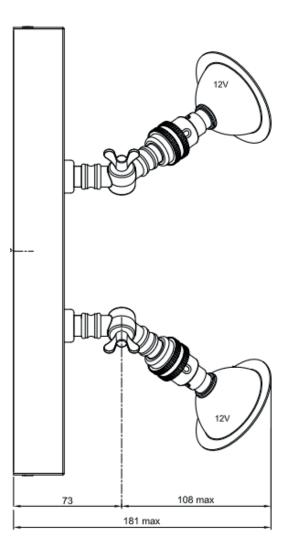
Lamp

Light source Spot Number of light sources 2 Soket Type B15D Bulb shape AR70 Max Lamp Length 48mm power consumption 7W Luminous Flux 380lm

Colour Temp 2700K/3000K

CRI 80 Lifetime 35000 40° Beam angle





Electrical

Swiched Battery No Dimmible Dimming Range Dimming method Supply Frequency 50Hz Driver/Ballast Voltage Efficacy Α

Finishes

Dark Bronze Polished Chrome Plated Brass Brushed Nickel Plated Brass Polished Nickel Plated Brass



TE(NA

Name LILLEY SPOT ON BOX

Number N035
Collection NAUTIC

General

Location Indoor
Main material Brass
IP rating IP20
Class .

Bathroom zoneZone 3Voltage230VDriver RequiredIntegrated

Cable length (m)

Dimenstions (mm/W-H-D) 90-185-90
Mounting method CEILING bracket

Brut weight (kg) .
Gross weight (kg) .
Packing (mm / W-H-D) .
Energy Efficiency % A

Lamp Included

Light source Spot
Number of light sources 1
Soket Type B15D
Bulb shape AR70
Max Lamp Length 48mm
power consumption 7W
Luminous Flux 380lm

Colour Temp 2700K/3000K

CRI 80
Lifetime 35000
Beam angle 40°

Electrical

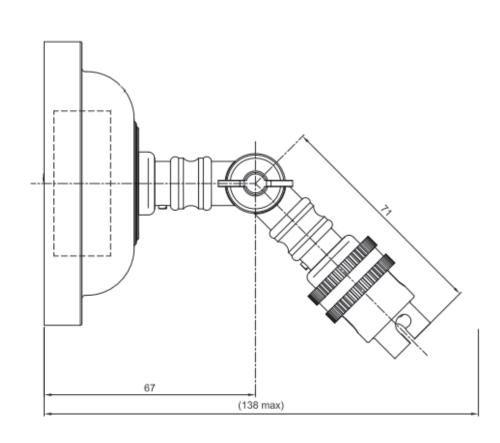
Swiched . Battery No
Dimmible . Dimming Range . Dimming method . Supply Frequency 50Hz

Driver/Ballast Voltage . Efficacy A

Finishes







Ø90



Name LILLEY SPOT - LED

Number N032
Collection NAUTIC

TE(NA

General

Location Indoor
Main material Brass
IP rating IP20
Class .

Bathroom zone Zone 3
Voltage 230V
Driver Required Integrated

Cable length (m)

Dimenstions (mm/W-H-D) 66-160-66
Mounting method CEILING bracket

Brut weight (kg) .
Gross weight (kg) .
Packing (mm / W-H-D) .
Energy Efficiency % A



Light source Spot Number of light sources 1 Soket Type B15D Bulb shape AR70 Max Lamp Length 48mm power consumption 7W Luminous Flux 380lm Colour Temp 2700K/3000K

CRI 80
Lifetime 35000
Beam angle 40°

Electrical

Swiched . Battery No
Dimmible . Dimming Range . Dimming method . Supply Frequency 50Hz
Driver/Ballast Voltage . Efficacy A

Finishes





