inédit

LIGHTING

MINI IP20

INDOOR - INTERNO - INNENBEREICH - INTERIEUR - INTÉRIEUR - INTERIOR Fix (not adjustable) 0° - 0° ロロン 102×238 mm Material : CALCYT* plaster

REMOTE LED DRIVER ON/OFF
REF N° 697 00 006 8W
REF N° 697 00 015 15W
REF N° 697 00 025 25W
230V/50Hz - □ - current controlled 〒 - € - IP20 - 350mA - not dimmable

MINI LED DIM 100 LM

 REF N° 149 60 500
 (RI 80 warm white 2200°K

 REF N° 149 60 000
 (RI 90 warm white 2700°K

 REF N° 149 60 100
 (RI 90 warm white 3000°K

 REF N° 149 60 200
 (RI 90 neutral white 4000°K

REF N° 149 60 300 royal blue

< 1W - excl. LED driver - current controlled 350 mA - ♥ - ♠ - ♠ C€ - ⊕ - serial wiring - 3 Step MacAdam Requires remote LED driver - 350 mA

MINI LED DIM 200 LM

 REF N° 149 62 500
 (RI 80 warm white 2200°K

 REF N° 149 62 000
 (RI 90 warm white 2700°K

 REF N° 149 62 100
 (RI 90 warm white 3000°K

 REF N° 149 62 200
 (RI 90 warm white 4000°K

 REF N° 149 62 200
 (RI 90 warm white 4000°K

 REF N° 149 62 300
 (Na 190 warm white 4000°K

< - 2W - excl. LED driver - current controlled 350 mA - ♥ - ► - ► C€ - ℗ - serial wiring - 3 Step MacAdam Requires remote LED driver - 350 mA

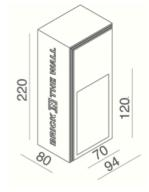
REMOTE LED DRIVER DIM

REF N° 697 60 006 6W 1-10V
REF N° 697 60 015 15W 1-10V
REF N° 697 30 015 15W DALI
REF N° 697 60 025 25W 1-10V DALI PUSH
REF N° 697 60 040 40W 1-10V DALI PUSH
REF N° 697 70 009 9W PHASE DIM (tr. edge)
REF N° 697 70 017 17W PHASE DIM
230V/50Hz - □ - current controlled 〒 - € - IP20 - 350mA - dimmable

MINI LED DIM 400 LM

REF N° 149 61 500 CRI 80 warm white 2200°K
REF N° 149 61 000 CRI 90 warm white 2700°K
REF N° 149 61 100 CRI 90 warm white 3000°K
REF N° 149 61 200 CRI 90 neutral white 4000°K
REF N° 149 61 300 royal blue
🐵 - 4W - excl. LED driver - current

controlled 350 mA - ♥ - ▲ - ► **(€** - • erial wiring - 3 Step MacAdam Requires remote LED driver - 350 mA



Ready for installation in solid walls Optional plasterkit for installation into gypsum walls

PLASTERKIT MINI REF N° 749 01 000 For mounting into gypsum walls inédit LIGHTING

MINI IP54

BATHROOM - STANZA DA BAGNO - BADEZIMMER - BADKAMER - SALLE DE BAINS - CUARTO DE BAÑO Fix (not adjustable) 0° - 0° □ 102×238 mm Material : CALCYT® plaster

REMOTE LED DRIVER ON/OFF

REF N° 697 00 006 8W
REF N° 697 00 015 15W
REF N° 697 00 025 25W
230W/50Hz - □ - current controlled ▽ - € - IP20 - 350mA - not dimmable

MINI LED DIM 100 LM

REF N° 149 60 501	CRI 80 warm white 2200°K
REF N° 149 60 001	CRI 90 warm white 2700°K
REF N° 149 60 101	CRI 90 warm white 3000°K
REF N° 149 60 201	CRI 90 neutral white 4000°K
REF N° 149 60 301	royal blue
₽ - 1W - excl.	LED driver - current

controlled 350 mA - 😿 - 🔼 - 🖡 € - 🕑 - serial wiring - 3 Step MacAdam Requires remote LED driver - 350 mA

MINI LED DIM 200 LM

REF N° 149 62 501	CRI 80 warm white 2200°K
REF N° 149 62 001	CRI 90 warm white 2700°K
REF N° 149 62 101	CRI 90 warm white 3000°K

REF N° 149 62 201 CRI 90 neutral white 4000°K

REF N° 149 62 301 royal blue

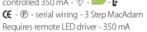
अ - 2W - excl. LED driver - current controlled 350 mA - ऌ - 🏧 - 🗗 Requires remote LED driver - 350 mA

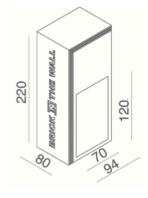
REMOTE LED DRIVER DIM

REF N° 697 60 006 6W 1-10V
REF N° 697 60 015 15W 1-10V
REF N° 697 30 015 15W DALI
REF N° 697 60 025 25W 1-10V DALIPUSH
REF N° 697 60 040 40W 1-10V DALIPUSH
REF N° 697 70 009 9W PHASE DIM (tr. edge)
REF N° 697 70 017 17W PHASE DIM
230V/50Hz - □ - current controlled 〒 - € - IP20 - 350mA - dimmable

MINI LED DIM 400 LM

REF N° 149 61 501 (RI 80 warm white 2200°K
REF N° 149 61 001 CRI 90 warm white 2700°K
REF N° 149 61 101 CRI 90 warm white 3000°K
REF N° 149 61 201 CRI 90 neutral white 4000°K
REF N° 149 61 301 royal blue
← + 4W - excl. LED driver - current controlled 350 mA - ♥ - ▲ - ►
🗲 - 🕑 - serial wiring - 3 Step MacAdam





Ready for installation in solid walls Optional plasterkit for installation into gypsum walls

PLASTERKIT MINI

REF N° 749 01 000 For mounting into gypsum walls

MINI SQUARE IP20

INDOOR - INTERNO - INNENBEREICH - INTERIEUR - INTÉRIEUR - INTERIOR Fix (not adjustable) 0° - 0° UP 102×190 mm Material : CALCYT® plaster

REMOTE LED DRIVER ON/OFF

REF N° 697 00 006 8W

REF N° 697 00 015 15W

REF N° 697 00 025 25W

230V/50Hz - □ - current controlled ▼ - € - IP20 - 350mA - not dimmable

MINI SQUARE LED DIM 100 LM

REF N° 150 60 500 (RI 80 warm white 2200°K REF N° 150 60 000 (RI 90 warm white 2700°K

REF N° 150 60 100 (RI 90 warm white 3000°K

REF N° 150 60 200 CRI 90 neutral white 4000°K

REF N° 150 60 300 royal blue

MINI SQUARE LED DIM 200 LM

 REF N° 150 62 500
 CRI 80 warm white 2200°K

 REF N° 150 62 000
 CRI 90 warm white 2700°K

 REF N° 150 62 100
 CRI 90 warm white 3000°K

 REF N° 150 62 200
 CRI 90 neutral white 4000°K

 REF N° 150 62 300
 royal blue

< 2W - excl. LED driver - current controlled 350 mA - ♥ - № - ₽ C - ₱ - serial wiring - 3 Step MacAdam Requires remote LED driver - 350 mA

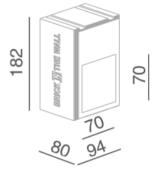
REMOTE LED DRIVER DIM

REF N° 697 60 006 6W 1-10V
REF N° 697 60 015 15W 1-10V
REF N° 697 30 015 15W DALI
REF N° 697 60 025 25W 1-10V DALI PUSH
REF N° 697 60 040 40W 1-10V DALI PUSH
REF N° 697 70 009 9W PHASE DIM (tr. edge)
REF N° 697 70 017 17W PHASE DIM
230V/50Hz - □ - current controlled ▽ - € - IP20 - 350mA - dimmable

MINI SQUARE LED DIM 400 LM

REF N° 150 61 500 (RI 80 warm white 2200°K	
REF N° 150 61 000 (RI 90 warm white 2700°K	
REF N° 150 61 100 CRI 90 warm white 3000°K	
REF N° 150 61 200 CRI 90 neutral white 4000°K	
REF N° 150 61 300 royal blue	
⇐ - 4W - excl. LED driver - current	

controlled 350 mA - 〒 - 🏝 - 🗗 Œ - ℗ - serial wiring - 3 Step MacAdam Requires remote LED driver - 350 mA



Ready for installation in solid walls Optional plasterkit for installation into gypsum walls

PLASTERKIT MINI SQUARE

REF N° 750 01 000 For mounting into gypsum walls

MINI SQUARE IP54

OUTDOOR - ESTERNO - AUBENBEREICH - EXTERIEUR - EXTÉRIEUR - EXTERIOR

Fix (not adjustable) 0° - 0° D 102×190 mm Material : waterproof CALCYT+*

> REMOTE LED DRIVER ON/OFF

REF N° 697 00 006 8W

REF N° 697 00 015 15W

REF N° 697 00 025 25W

230V/50Hz - □ - current controlled ▼ - € - IP20 - 350mA - not dimmable

MINI SQUARE LED DIM 100 LM

REF N° 150 60 505 (RI 80 warm white 2200°K

REF N° 150 60 005 CRI 90 warm white 2700°K

REF N° 150 60 105 CRI 90 warm white 3000°K

REF N° 150 60 205 CRI 90 neutral white 4000°K

REF N° 150 60 305 royal blue

 <=> - 1W - excl. LED driver - current controlled 350 mA - ♥ - ▲
 - ₽
 C€ - @ - serial wiring - 3 Step MacAdam Requires remote LED driver - 350 mA

MINI SQUARE LED DIM 200 LM

REF N° 150 62 505	CRI 80 warm white 2200°K
REF N° 150 62 005	CRI 90 warm white 2700°K

REF N° 150 62 105 CRI 90 warm white 3000°K

REF N° 150 62 205 CRI 90 neutral white 4000°K

REF N° 150 62 305 royal blue

<2W - excl. LED driver - current</p>
 controlled 350 mA - ♥ - ▲ - ₽

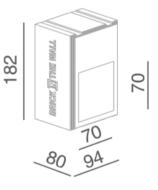
 <l>

REMOTE LED DRIVER DIM

REF N° 697 60 006 6W 1-10V
REF N° 697 60 015 15W 1-10V
REF N° 697 30 015 15W DALI
REF N° 697 60 025 25W 1-10V DALI PUSH
REF N° 697 60 040 40W 1-10V DALI PUSH
REF N° 697 70 009 9W PHASE DIM (tr. edge)
REF N° 697 70 017 17W PHASE DIM
230V/50Hz - □ - current controlled ▽ - € - IP20 - 350mA - dimmable

MINI SQUARE LED DIM 400 LM

REF N° 150 61 505 (RI 80 warm white 2200°K
REF N° 150 61 005 (RI 90 warm white 2700°K
REF N° 150 61 105 (RI 90 warm white 3000°K
REF N° 150 61 205 (RI 90 neutral white 4000°K
REF N° 150 61 305 royal blue
◆ - 4W - excl. LED driver - current controlled 350 mA - ♥ - ▲ - ►
🗲 - 🕑 - serial wiring - 3 Step MacAdam
Requires remote LED driver - 350 mA



Ready for installation in solid walls Optional plasterkit for installation into gypsum walls

PLASTERKIT MINI SQUARE

REF N° 750 01 000 For mounting into gypsum walls