inédit

LIGHTING

SMALL IP20

INDOOR - INTERNO - INNENBEREICH - INTERIEUR - INTÉRIEUR - INTERIOR

Fix (not adjustable) 0° - 0° GP 124×365 mm Material : CALCYT® plaster

SMALL LED WARMDIM 500LM 230VAC

WARMDIM : DIMS FROM 3000°K TO 2000°K

REF N° 106 71 600 phase DIM

230W/50Hz - 6,0W - incl. line voltage LEDdriver □ - parallel wiring ♥ (]-0.2m-|| ┣ (€ - @) -4 Step MacAdam - CRI 80 - B

SMALL LED 1000LM 230 VAC					
REF N°	2700°K	3000°K	4000°K		
phase DIM	106 73 000	106 73 100	106 73 200		

230V/50Hz-6,8W-ind. line voltage LEDdriver □ - parallel wiring ⑦ ①-0.2m **□ € €€** - ⑨ -2 Step MacAdam - CRI 80 - 🏠

SMALL LED 600LM 230 VAC						
REF N° 2200°K 2700°K 3000°K						
phase DIM	106 21 500	106 21 000	106 21 100			
230V/50Hz-6,5W-ind. line voltage LEDdriver □ - parallel wiring ▽ (1•2 2-1-11 € CC - @ - 2 Step MacAdam - CRI 90 - 🏊						

SMALL HAL

RFF	N°	106	01	040	

⊐==> QT14 - max 40W - G9 230V/50Hz <>> - ♥ - (**!**•0.5m **!!** - ♥ - (€ - D)

SMALL LED WARMDIM 500LM REMOTE DRIVER

WARMDIM : DIMS FROM 3000°K TO 2000°K

REF N° 106 29 600 remote driver

230V/50Hz - 6,0W - requires remote LEDdriver □ - serial wiring ♥ ① 0.2m-Ⅱ ₽ € € - ℗ -4 Step MacAdam - CRI 80 - B→

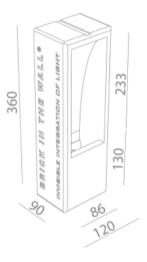
SMALL LED 1000LM REMOTE DRIVER					
REF N°	2700°K	3000°K	4000°K		
excl. driver	106 27 000	106 27 100	106 27 200		

SMALL LED 600LM REMOTE DRIVER				
REF N°	2200°K	2700°K	3000°K	
excl. driver	106 29 500	106 29 000	106 29 100	
230V/50Hz - 6,5W - requires remote LEDdriver □ - serial wiring ♥ ① 0.2m II ┣ €€ - ℗ - 2 Step MacAdam - CRI 90 - ▲				

REMOTE LED DRIVER DIM

REF N° 697 60 040 DIM 1-10V DALI PUSH 30W

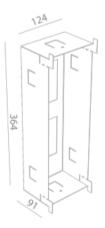
230V/50Hz - □ - current controlled 〒 - € - IP20 - 250mA/350mA



Ready for installation in solid walls Optional plasterkit for installation into gypsum walls

PLASTERKIT SMALL

REF N° 706 01 000 For mounting into gypsum walls Housing: perforated aluminium



SMALL

SMALL IP54

BATHROOM - STANZA DA BAGNO - BADEZIMMER - BADKAMER - SALLE DE BAINS - CUARTO DE BAÑO

Fix (not adjustable) 0° - 0° 124×365 mm Material : CALCYT® plaster



SMALL LED 600LM 230 VAC				
REF N°	2200°K	2700°K	3000°K	
phase DIM	106 21 501	106 21 001	106 21 101	

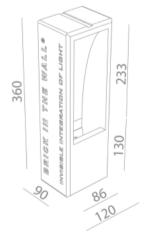
230V/50Hz-6,5W - ind. line voltage LEDdriver □ - parallel wiring ♥ (]-0.2m II E (€ - @ -2 Step MacAdam - CRI 90 - 🍋

SMALL LED 600LM REMOTE DRIVER				
REF N°	2200°K	2700°K	3000°K	
excl. driver	106 29 501	106 29 001	106 29 101	
230V/50Hz-6,5W - requires remote LEDdriver □ - serial wiring ⑦ (1 -0.2m ■ F (€ - ⑨ - 2 Step MacAdam - CRI 90 - 🍋				

REMOTE LED DRIVER DIM

REF N° 697 60 040 DIM 1-10V DALI PUSH 30W

230V/50Hz - □ - current controlled ▽ - € - IP20 - 250mA/350mA



Ready for installation in solid walls Optional plasterkit for installation into gypsum walls

PLASTERKIT SMALL

REF N° 706 01 000 For mounting into gypsum walls Housing: perforated aluminium

